MATHEMATICS

PRACTICAL GEOMETRY

In \triangle RST, R = 5 cm, and \angle SRT = 45° and \angle RST = 45°. Which criterion can be used to construct \triangle RST?@A.S.A. criterion@S.A.S. criterion@ S.S.S. criterion@ R.H.S. criterion@1000

Identify the criterion of construction of the equilateral triangle LMN given LM = 6 cm.@S.A.S. criterion@R.H.S. criterion@A.S.A. criterion@S.S.S. criterion@0001 The idea of equal alternate angles is used to construct which of the following?@A line parallel to a given line@A triangle@A square@Two triangles@1000 A Given AB = 3 cm, AC = 5 cm, and $\angle B = 30^\circ$, $\triangle ABC$ cannot be uniquely constructed, with AC as base, why?@Two sides and included angle are given.@The other two angles are not given.@The vertex B cannot be uniquely located.@The vertex A coincides with the vertex C.@0010

A line panda point X not on it are given. Which of the following is used to draw a line parallel to p through X?@Equal corresponding angles.@Congruent triangles.@ Angle sum property of triangles.@ Pythagoras' theorem.@1000.

 \triangle PQR is such that $\angle P = \angle Q = \angle R = 60^{\circ}$ which of the following is true?@ \triangle PQR is equilateral.@ \triangle PQR is acute angled.@Both [a] and [b]@Neither [a] nor [b]@0010 Which vertex of \triangle ABC is right angled if <n style = "text-

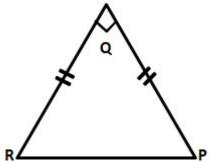
decoration:overline">AB</n> = 8 cm, <n style = "text-

decoration:overline">ACB</n>= 6 cm,and <n style = "text-

decoration:overline">BC</n>= 10 cm,?@∠C@ ∠A@∠B@A or C@1000

8 An isosceles triangle is constructed

as shown in the figure.



Which of the given statements is incorrect?

@<n style = "text-decoration: over-line">PR</n>is the hypotenuse of \triangle PQR.@ \triangle PQR is an equilateral triangle.@ \triangle PQR is a right angled triangle.@If right angled \triangle PQR has its equal angles measuring 45° each@0100

 \triangle PQR is constructed with all its angles measuring 60° each. Which of the following is correct?@ \triangle PQR is an equilateral triangle.@ \triangle PQR is isosceles triangle.@ \triangle PQR is a scalene triangle.@ \triangle PQR is a right angled triangle.@1000

How many perpendicular lines can be drawn to a line from a point not on it?@1@2@0@Infinite@1000

Identify the false statement.@A triangle with three equal sides is called an equilateral triangle.@A triangle with a right angle is called a right angled triangle.@ A triangle with two equal sides is called a scalene triangle.@ A right angled triangle has two acute angles and a right angle.@0010

 \triangle PQR is constructed such that PQ = 5 cm, PR = 5 cm and \angle RPQ = 50° Identify the type of triangle constructed.@An isosceles triangle@ An acute angled triangle@ An obtuse angled triangle@ Both [a] and [b]@0001

Which of the following is NOT constructed using a ruler and a set square?@A perpendicular to a line from a point not on it.@A perpendicular bisector of a line segment.@A perpendicular to a line at a point on the line.@ A line parallel to a given line through a given point.@0100

Study the steps of construction given.

Step 1: Draw a ray OA.

Step 2: With O as centre and any convenient radius draw an arc MN to cut OA at M.

Step 3: With M as centre and the same radius draw an arc to cut MN at P.

Step 4: With P as centre and the same radius, draw an arc to cut MN at Q.

Step 5: Draw OQ and produce it to D. An angle AOD is constructed.

What is the measure of ∠AOD?
>@60°@30°@120°@45°@0010

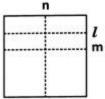
In \triangle XYZ, x, y and z denote the three sides. Which of the following is incorrect'? @ x - y > z@x + z > y@x - y < z@x + y > z@1000

In which of the following cases can a triangle be constructed?@Measures of three sides are given.@Measures of two sides and an included angle are given.@Measures of two angles and the side between them are given.@ All the above.@0001 Based on the sides of a triangle, which of the following is a classification of triangles?@A right angled triangle@ An acute angled triangle@An obtuse angled triangle@An isosceles triangle@0001

Which of the following is used to draw a line parallel to a given line?@ A protractor@A set square@A ruler@A ruler and compasses@0001 19 Direction: David folds a sheet of paper.

The dotted lines as shown in the figure are

the creases formed, which are named as l, m and n.



What can you say about lines I and n? @l // n@l \perp n@I is the same line as n@Neither [a] nor [b]@0100 A Choose the correct option in which a triangle CANNOT be constructed with the given lengths of sides.@3 cm, 4 cm, 5 cm@7 cm, 6 cm, 5 cm@10 cm, 7 cm, 2 cm@ 12 cm, 8 cm, 6 cm@0010

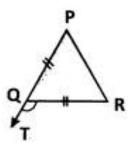
Identify the true statement.@A triangle with 3 equal sides is isosceles.@A triangle with a 110° angle is right angled.@A triangle with 3 acute angles is acute angled.@A triangle with 2 equal sides is equilateral.@0010

Which of the following statements is incorrect?@The sum of angles in a triangle is 2 right angles.@The exterior angle of a triangle is equal to the interior angle of the triangle.@The hypotenuse is the longest side of a right angled triangle.@All the above.@0100

A triangular sign board is isosceles. If the unequal side is 7 cm and one of the equal sides is 6 cm, what is the measure of the third side?@5 cm@6 cm@7 cm@ Either [a] or [c]@0100?

24 In the given figure, find the measure of

 \angle ROT, if PQ = QR and \angle QPR = 60°.



@60°@140°@120°@100°@0010

Which among the following is used to construct a triangle?@The lengths of the three sides.@The perimeter of the triangle.@The measures of three angles.@The names of three vertices.@1000

How many lines can draw from a given point.@1@2@Infinite@None of these @0010

How many parallel lines can draw from a outside point of a given line?@1@2@ Infinite@ None of these@1000

Which among the following is used to construct a triangle?@The lengths of the three sides.@The perimeter of the triangle.@The measures of three angles.@The names of three vertices.@1000

How many parallel lines can be drawn passing through a point, not on the given line?@2@1@3@0@0100

In which of the following cases is the construction of a triangle not possible?@ Measures of 3 sides are given.@Measures of 2 sides and an included angle are given.@Measures of 2 angles and a side are given.@ Measures of 3 angles are given.@0001 dentify the true statement.@A triangle with 3 equal sides is isosceles.@A triangle with a 1100 angle is right angled.@A triangle with 3 acute angles is acute angled.@ A triangle with 2 equal sides is equilateral.@0010

A Choose the correct option in which a triangle CANNOT be constructed with the given lengths of sides.@3 cm, 4 cm, 5 cm@7 cm, 6 cm, 5 cm@10 cm, 7 cm, 2 cm@ 12 cm, 8 cm, 6 cm@0010

Which is the longest side in the triangle ABC right angled at B?@BC@AC@AB@ None of these@0100

 \triangle PQR is a triangle right-angled at P. If PQ = 3 cm and PR = 4 cm, find QR.@3 cm@7 cm@5 cm@8 cm@0010

Which is the longest side in the triangle PQR right angled at P?@PR@ PQ@QR@ None of these@0010

The sum of the lengths of any two sides of a triangle is ______ the third side of the triangle.@less than@ doubled@greater than@half@0010

A/an ______ connect a vertex of a triangle to the mid-point of the opposite side.@ altitude@vertex@median@None of these@0010

In the Pythagoras property, the triangle must be _____@acute-angled@ obtuseangled@right-angled@None of these@0010

Which is the longest side of a right triangle?@Hypotenuse@Base@

Perpendicular@None of these@1000

A triangle in which all three sides are of equal lengths is called ______.@ Equilateral@Scalene@Isosceles@None of these@1000

A triangle can be drawn if the hypotenuse and a _____ in the case of a right-angled triangle.@base@hypotenuse@leg@None of these@0010

Sum of the lengths of any two sides of a triangle is greater than the length of the ______.@ first side@second side@third side@ none of these@0010

A triangle can be drawn if _____ angles and one side given.@2@3@4@None of these@1000

45he exterior angle of a triangle is _____ in measure to the sum of interior opposite angles.@equal@unequal@different@None of these@1000

 $\triangle ABC$ is right-angled at C. If AC = 5 cm and BC = 12 cm find the length of AB. @17 cm@7 cm@13 cm@None of these@0010

Identify the true statement.@A triangle with 3 equal sides is isosceles.@A triangle with a 95oangle can be right angled.@triangle with 3 acute angles is acuteangled.@A triangle with 2 equal sides is equilateral.@0010

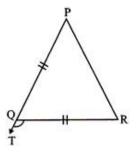
In which of the following cases is the construction of a triangle not possible?@ Measures of 3 sides are given.@Measures of 2 sides and an included angle are given.@Measures of 2 angles and a side are given.@Measures of 3 angles are given. @0001

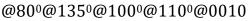
Choose the correct option in which a triangle CANNOT be constructed with the given lengths of sides.@3 cm, 13 cm, 15 cm@6 cm, 6 cm, 6 cm@9 cm, 6 cm, 2 cm @13 cm, 6 cm, 8 cm@0010

Which among the following is sufficient to construct a triangle?@The lengths of the three sides@The perimeter of the triangle@The measures of three angles@The names of three vertices.@1000

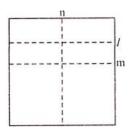
51 In the given figure, find the measure of

 \angle RQT (exterior \angle le), if PQ=QR and \angle QPR=50^o



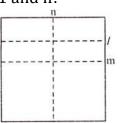


52 Direction: Meera folds a sheet of paper. The dotted lines as shown in the figure are the creases formed, which are named as 1, m and n. Which of the following is true?



@1//m@1//n@n//m@Either B or C @1000

53 Direction: Meera folds a sheet of paper. The dotted lines as shown in the figure are the creases formed, which are named as 1, m and n. What can you say about lines 1 and n?



 $@1//m@1 \perp n @1$ is the same line as n@Neither (A) nor (B)@0100 A triangular sign board on highway from Agartala to Dibrugarh is isosceles. If the unequal side is 8 cm and one of the equal sides is 9 cm, what is the measure of the third side?@9 cm@8 cm@17/2 cm@Either@1000 Which of the following is used to draw a line parallel to a given line?@ A

protractor@A set square@A ruler@A ruler and compass@0001

Which of the following statements is incorrect?@ The sum of angles in a triangle is 2 right angles.@The exterior angle of a triangle is equal to the interior angle of the triangle.@ The hypotenuse is the longest side of a right angled triangle.@All the above@0100

How many parallel lines can be drawn passing through a point not on the given line?@2@1@3@0@0100

In which of the following cases can a triangle be constructed?@Measures of three sides are given@Measures of two sides and an included angle are given.@Measures of two angles and the side between them are given.@All the above@0001 Which type of triangle is in the classification based on angles only?@An equilateral triangle@A scalene triangle@A right angled triangle@An isosceles triangle@0010 The measurements of \triangle DEF are EF=8.4 cm, \angle E=100° and \angle F=82° Which of the following is correct?@ \triangle DEF can be constructed.@ \triangle DEF is an obtuse angled triangle.@ \triangle le cannot be constructed@ \triangle DEF is an acute angled triangle.@0010 Based on the sides of a triangle, which of the following is a classification of triangles?@A right angled triangle@An acute angled triangle@An obtuse angled triangle@An isosceles triangle@O010

Which of the following can be used to construct a 30° angle?@Construct a 60° angle using compasses and bisect it.@Construct a perpendicular bisector of a line segment.@Construct the bisector of any angle.@Construct an angle congruent to any given angle.@1000

Rohan thinks he knows how to bisect angles and follows following steps to construct 45oangle.
Step 1: Construct an angle of 90o.

Step 2: Bisect the 90° angle.
Step 3: Bisect one of the angles obtained in step 2.
Which steps is not required to construct a 45° angle?
Br/>@Step 1@Step 2@Step 2 and 3@0010

In \triangle XYZ,a, b, c denote the three sides, which of the following is incorrect?@ a-b>c@a+c>b@a-b<c@a+b>c@1000

Which of the following is NOT constructed using a ruler and a set square?@A perpendicular to a line from a point not on it. @A perpendicular bisector of a line segment.@A perpendicular to a line at a point on the line.@A line parallel to a given line through a given point.@0100

Given PQ=6 cm, QR=55 cm and RP=55 cm, what type of a triangle can be constructed?@An acute angled triangle.@An obtuse angled triangle@An equilateral triangle@A right angle triangle@1000

Identify the false statement.@A triangle with three equal sides is called an equilateral triangle.@A triangle with a right angle is called a right-angled triangle.@ A triangle with two equal sides is called a scalene triangle.@A right angled triangle has two acute angles and a right angle.@0010

Identify the condition to be checked before constructing a triangle.@Sum of the three angles is180^o.@The sum of any two of the sides is greater than the third

side.@The difference of any two sides in lesser than the third side.@ All the above.@0001

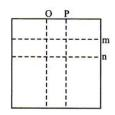
Identify the condition when a triangle can be constructed?@One side and two acute angles are given.@A side and an acute angle are given@Two obtuse angles are given. @All given sides are equal.@1000

How many perpendicular lines can be drawn to a line from a point not on it?@1@2@0@Infinite@A

 \triangle PQR is constructed with all its angles measuring 60° each. Which, of the following is correct?@ \triangle PQRis an equilateral triangle.@ \triangle PQR is isosceles triangle.@ \triangle PQR is a scalene triangle.@ \triangle PQR is a right angled triangle.@1000

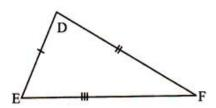
72 Rajkumari folds a sheet of paper in the following way:

Which of the following is false?



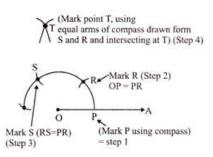
@Line O|| line of P@Line m \perp line n@With respect to lines O & P, line 'n' is a transversal@With respect to lines m and n, line 'O' is transversal@0100 73 A triangle is constructed as shown in the figure.

Which of the following is not correct about $\triangle DEF$?



 $@ \triangle DEF$ has all its sides equal. $@ \triangle DEF$ is an acute angled triangle. $@ \triangle DEF$ is a scalene triangle. $@ \triangle DEF$ is not an equilateral triangle.@ 1000In $\triangle ABC < n$ style = "text-decoration: over-line">AB</n><n style = "text-decoration: over-line">AB</n><mode the style = "text-decoration: over-line">CA</n> which of the following is the smallest angle? $@ \angle A@ \angle B@ \angle C@ \angle A = \angle B = \angle C@0100$ An isosceles triangle is constructed as shown in the figure. Which of the given statements in incorrect?@ < n style = "text-decoration: overline">PR</n> is the hypotenuse of $\triangle PQR.@ \triangle PQR$ is an equilateral triangle. $@ \triangle PQR$ is a right-angled triangle.@ In right angled $\triangle PQR$, its equal angles measure as 90°,45°,45°.@ 0100

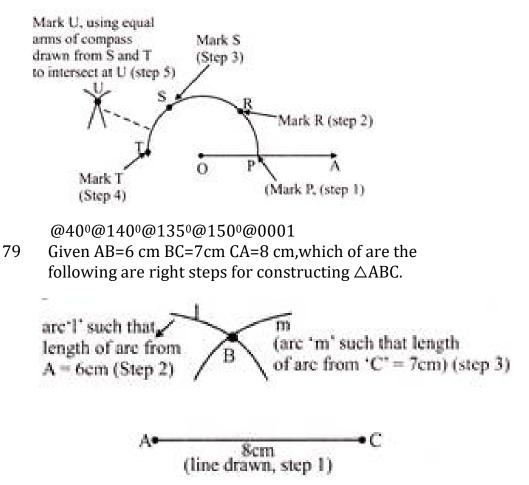
76 Identify the angle that gets constructed: after step 4 and by joining the points 0 and T.



@300@450@600@900@0001

In the above figure, identify the angle constructed after step 3 and by joining the points 0 and S.@80^C@75^@120^@135^@0010

78 Identify the angle that is constructed after step 5 in the figure below and by joining the points O and U (where PR = RS = ST



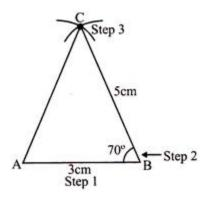
@ Step 1 is correct step 2 & 3 are wrong@Step 2 & 3 are right step 1 is wrong@All steps 1 to 3 are right@None of the above.@0010

Which property has been used to construct the triangle in question 33?@RHS property@SSS property@SAS property@ASA property@0100 81 Given AB=3 cm, BC=5 cm \angle C=70⁰, are the following

```
steps to construct the \triangle lecorrectly shown?<br/>Step
```

1: Draw AB=3 cm
step 2: Draw angle =70° from

B using protractor
Step 3: Cut off length = 5 cm to get C



@Step 1 is correct@Step 2 is correct@All steps are correct@Step 1 should be to
draw BC = 5 cm@0001

Which property is the correct one to construct triangle in question 35.@SSS Property@SAS property@RHS property@AAA property@0100

A line p and a point X not on it are given. Which of the following can be used to draw a line parallel to p through X?@Equal corresponding angles@Congruent triangles.@Heron's formula@Pythagoras' theorem.@1000

Given AB=3 cm, AC=5.2 cm, and $\angle B=35^{\circ}$. $\angle ABC$ cannot be uniquely constructed, with AC as base, why?@Two sides and included angle are given.@The other two angles are not given.@The vertex B cannot be uniquely located.@The vertex A coincides with the vertex C.@0010

A triangle \triangle PQR with \angle Q=90°, QR=4 cm and PR = 5 cm is constructed. What would be the measure of PQ?@2 cm@6 cm@7 cm@3 cm@0001

The idea of equal alternate angles in used to construct which of the following? @A line parallel to a given line @A triangle@A square@Two triangles@A In \triangle ABC,if AB=7 cm, \angle A=40°and \angle B=70°,which criterion can be used to construct this triangle?@ASA@SSS@SAS@RHS@A

89 Which one of the following is true for the given triangle?

 $@ \angle 3 = \angle 1 + \angle 2 @ \angle 1 = \angle 3 + \angle 2 @ \angle 2 = \angle 1 + \angle 3 @ Both (A) and (B) @ 1000$

The __ criterion is used to construct a triangle when the lengths of the three sides are given.@SAS@SSS@RHS@ASA@0100

A triangle can be constructed by taking its sides as@1.8 cm, 2.6 cm, 4.4 cm@2 cm, 3 cm, 4 cm@2.4 cm, 2.4 cm, 6.4 cm@3.2 cm, 2.3 cm, 5.5 cm@0100

A triangle can be constructed by taking two of its angles as $@110^\circ$,

40°@70°,115°@135°,45°@90°,90°@1000

Which of the following sets of triangles could be the lengths of the sides of a rightangled triangle?@3 cm, 4 cm, 6 cm@9 cm, 16 cm, 26 cm@1.5 cm, 3.6 cm, 3.9 cm@7 cm, 24 cm, 26 cm@0010

In which of the following cases, a unique triangle can be drawn?@AB=4 cm, BC=8 cmand CA=2 cm@BC=5.2 cm, \angle S=90^oand \angle C=110^o@XY=5 cm, \angle X=45^oand \angle Y=60^o@ An isosceles triangle with the length of each equal side 6.2 cm.@0010

Which of the following statements is INCORRECT?@If length of any two sides of a triangle are 7 cm and 10 cm, then length of its third side lies between 3 cm and 17 cm.@It is possible to construct a unique triangle if all its three angles are given.@ An angle of 7, 1°/2 can't be constructed using compasses and ruler.@None of these@0010

Which of the following steps is INCORRECT while constructing \triangle XYZif it is given that XY=6cm, \angle ZX_y=30^oand \angle XYZ=100^o
br/>Step 1: Draw line XV of length 6 cm.
Step 2: At X, draw a ray XP making an angle of 30owith XY.
br/>Step 3: At V, draw a ray YQ making an angle of 1000 with YX.

Step 4: The point of intersection of the two rays XY and YQ is Z.

Step 1@Step 2 and Step 4@Step 3@Step 4@0001

Which among the following is used to construct a triangle?@The lengths of the three sides.@The perimeter of the triangle.@The measures of three angles.@The names of three vertices.@1000

In the given figure, find the measure of $\angle ROT$, if PQ=QR and $\angle QPR=60^{\circ}.@60^{\circ}@$ 140°@120°@100°@0010

Arrange the given steps in CORRECT order, while constructing \triangle PQRwhere PM \perp QSand it is given that QR=4.2 cm, \angle Q=120⁰ and PQ=3.5 cm.
br/>

Step 1. Now, extend RQ to S and with P as centre and with a sufficient radius, draw an arc, cutting SO at A and 8.
 Step 2. Along QX, set off QP=3.5 cm.
 >

Step 3. Draw a line segment QR=4.2 cmand construct∠RQX=120⁰.

Step 4. Joint PR.
Step 5. Joint PC, meeting RQ product at M. Then.

PM \perp QS
Step 6. With A as centre and radius more than half AB, draw an arc. Now with B as centre and with the same radius draw another arc, cutting the previous arc at C.@1 2192 \rightarrow 2 \rightarrow 3 \rightarrow 4 \rightarrow 5 \rightarrow 6@4 \rightarrow 1 \rightarrow 2 \rightarrow 3 \rightarrow 5 \rightarrow 6@2 \rightarrow 4 \rightarrow 3 \rightarrow 1 \rightarrow 5 \rightarrow 6@ @ 3 \rightarrow 2 \rightarrow 4 \rightarrow 1 \rightarrow 6 \rightarrow 5@0001 State 'T' for true and 'F' for false.
(1) In a triangle, the measure of exterior angle is equal to the sum of the measure of interior opposite angles.
(2) The sum of the measures of the three angles of a triangle is 90o.
(3)A perpendicular is always at 90o to a given line or

surface.
(1)(2)(3)TTF@(1)(2)(3)TFF@(1)(2)(3)TFT@(1)(2)(3)FTF@0100 Which of the following steps is INCORRECT while constructing \triangle LMA, right angled at M, given that LN=5 cmand MN=3 cm?
br/>

Step 1. Draw MN of length 3 cm.

Step 2. At M, draw MX1MN. (L should be somewhere on this perpendicular).

Step 3. With N as centre, draw an arc of radius 5 cm. (L must be on this arc,

since it is at a distance of 5 cm from N).
step 4. L has to be on the

perpendicular line MX as well as on the arc drawn with centre N. Therefore, L is the meeting point of these two and ALMA/ is obtained.
br/>@Only Step 4@Both Step 2 and Step 3@Only Step 2@None of these@0001

<n style = "text-decoration:overline">AB</n>